# 3.3.8 Modular Porous Paver Systems



**Description**: A pavement surface composed of structural units with void areas that are filled with pervious materials such as sand or grass turf. Porous pavers are installed over a gravel base course that provides storage as runoff infiltrates through the porous paver system into underlying permeable soils.

#### **REASONS FOR LIMITED USE**

- Intended for low traffic areas, or for residential or overflow parking applications
- · High maintenance requirements

#### **KEY CONSIDERATIONS**

- Soil infiltration rate of 0.5 in/hr or greater required
- High level of pollutant removal
- · Provides reduction in runoff volume
- High cost compared to conventional pavements
- Potential for high failure rate if not adequately maintained or used in unstabilized areas
- · Potential for groundwater contamination
- · Available from commercial vendors

# SUITABILITY

Channel/Flood Protection

#### **SPECIAL APPLICATIONS**

Pretreatment
rieliealillelil

I		Doneity/I		
	 Link	Doncity/I	litra l	Irha

Other: Overflow Parking, Driveways & related uses

Residential

Subdivision Use: Yes

in certain situations

### 3.3.8.1 General Description

Modular porous pavers are structural units, such as concrete blocks, bricks, or reinforced plastic mats, with regularly interdispersed void areas used to create a load-bearing pavement surface. The void areas are filled with pervious materials (gravel, sand, or grass turf) to create a system that allows for the infiltration of stormwater runoff. Porous paver systems provide water quality benefits in addition to groundwater recharge and a reduction in stormwater volume. The use of porous paver systems results in a reduction of the effective impervious area on a site.

There are many different types of modular porous pavers available from different manufacturers, including both pre-cast and mold in-place concrete blocks, concrete grids, interlocking bricks, and plastic mats with hollow rings or hexagonal cells (see Figure 3.3.8-1).

Modular porous pavers are typically placed on a gravel (stone aggregate) base course. Runoff infiltrates through the porous paver surface into the gravel base course, which acts as a storage reservoir as it exfiltrates to the underlying soil. The infiltration rate of the soils in the subgrade must be adequate to support drawdown of the entire runoff capture volume within 24 to 48 hours. Special care must be taken during construction to avoid undue compaction of the underlying soils, which could affect the soils' infiltration capability.

Modular porous paver systems are typically used in low-traffic areas such as the following types of applications:

- Parking pads in parking lots
- Overflow parking areas
- Residential driveways
- Residential street parking lanes
- Recreational trails
- Golf cart and pedestrian paths
- Emergency vehicle and fire access lanes

A major drawback is the cost and complexity of modular porous paver systems compared to conventional pavements. Porous paver systems require a very high level of construction workmanship to ensure that they function as designed. In addition, there is the difficulty and cost of rehabilitating the surfaces should they become clogged. Therefore, consideration of porous paver systems should include the construction and maintenance requirements and costs.

## 3.3.8.2 Pollutant Removal Capabilities

As they provide for the infiltration of stormwater runoff, porous paver systems have a high removal of both soluble and particulate pollutants, where they become trapped, absorbed or broken down in the underlying soil layers. Due to the potential for clogging, porous paver surfaces should not be used for the removal of sediment or other coarse particulate pollutants.

The following design pollutant removal rates are conservative average pollutant reduction percentages for design purposes derived from sampling data, modeling and professional judgment.

- Total Suspended Solids not applicable
- Total Phosphorus 80%
- Total Nitrogen 80%
- Fecal Coliform insufficient data
- Heavy Metals 90%

#### 3.3.8.3 Design Criteria and Specifications

- ▶ Porous paver systems can be used where the underlying in-situ subsoils have an infiltration rate of between 0.5 and 3.0 inches per hour. Therefore, porous paver systems are not suitable on sites with hydrologic group D or most group C soils, or soils with a high (>30%) clay content. During construction and preparation of the subgrade, special care must be taken to avoid compaction of the soils.
- Porous paver systems should typically be used in applications where the pavement receives tributary runoff only from impervious areas. The ratio of the contributing impervious area to the porous paver surface area should be no greater than 3:1.
- If runoff is coming from adjacent pervious areas, it is important that those areas be fully stabilized to reduce sediment loads and prevent clogging of the porous paver surface.
- Porous paver systems are not recommended on sites with a slope greater than 2%.
- A minimum of 2 feet of clearance is required between the bottom of the gravel base course and underlying bedrock or the seasonally high groundwater table.
- ▶ Porous paver systems should be sited at least 10 feet downgradient from buildings and 100 feet away from drinking water wells.

- An appropriate modular porous paver should be selected for the intended application. A minimum of 40% of the surface area should consist of open void space. If it is a load bearing surface, then the pavers should be able to support the maximum load.
- ▶ The porous paver infill is selected based upon the intended application and required infiltration rate. Masonry sand (such as ASTM C-33 concrete sand or GADOT Fine Aggregate Size No. 10) has a high infiltration rate (8 in/hr) and should be used in applications where no vegetation is desired. A sandy loam soil has a substantially lower infiltration rate (1 in/hr), but will provide for growth of a grass ground cover.
- ▶ A 1-inch top course (filter layer) of sand (ASTM C-33 concrete sand or GADOT Fine Aggregate Size No. 10) underlain by filter fabric is placed under the porous pavers and above the gravel base course.
- ▶ The gravel base course should be designed to store at a minimum the water quality volume (WQ<sub>v</sub>). The stone aggregate used should be washed, bank-run gravel, 1.5 to 2.5 inches in diameter with a void space of about 40% (GADOT No.3 Stone). Aggregate contaminated with soil shall not be used. A porosity value (void space/total volume) of 0.32 should be used in calculations.
- The gravel base course must have a minimum depth of 9 inches. The following equation can be used to determine if the depth of the storage layer (gravel base course) needs to be greater than the minimum depth:

#### d = V / A \* n

#### Where:

d = Gravel Layer Depth (feet)

V = Water Quality Volume –or– Total Volume to be Infiltrated

A = Surface Area (square feet)

n = Porosity (use n=0.32)

- ▶ The surface of the subgrade should be lined with filter fabric or an 8-inch layer of sand (ASTM C-33 concrete sand or GADOT Fine Aggregate Size No. 10) and be completely flat to promote infiltration across the entire surface.
- Porous paver system designs must use some method to convey larger storm event flows to the conveyance system. One option is to use storm drain inlets set slightly above the elevation of the pavement. This would allow for some ponding above the surface, but would accept bypass flows that are too large to be infiltrated by the porous paver system, or if the surface clogs.
- For the purpose of sizing downstream conveyance and structural control system, porous paver surface areas can be assumed to be 35% impervious. In addition, credit can taken for the runoff volume infiltrated from other impervious areas using the methodology in Section 3.1.


# 3.3.8.4 Inspection and Maintenance Requirements

 Table 3.3.8-1 Typical Maintenance Activities for Modular Porous Paver Systems

Activity	Schedule
<ul> <li>Ensure that the porous paver surface is free of sediment.</li> <li>Check to make sure that the system dewaters between storms.</li> </ul>	Monthly
<ul> <li>Ensure that contributing area and porous paver surface are clear of debris.</li> <li>Ensure that the contributing and adjacent area is stabilized and mowed, with clippings removed.</li> </ul>	As needed, based on inspection
Vacuum sweep porous paver surface to keep free of sediment.	Typically three to four times a year
Inspect the surface for deterioration or spalling.	Annually
Totally rehabilitate the porous paver system, including the top and base course, as needed.	Upon failure

## 3.3.8.5 Example Schematics

Figure 3.3.8-1 Examples of Modular Porous Pavers



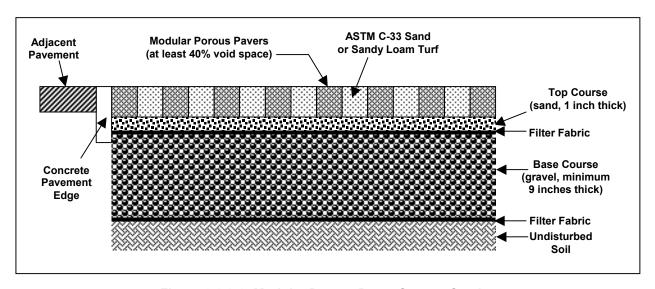


Figure 3.3.8-2 Modular Porous Paver System Section

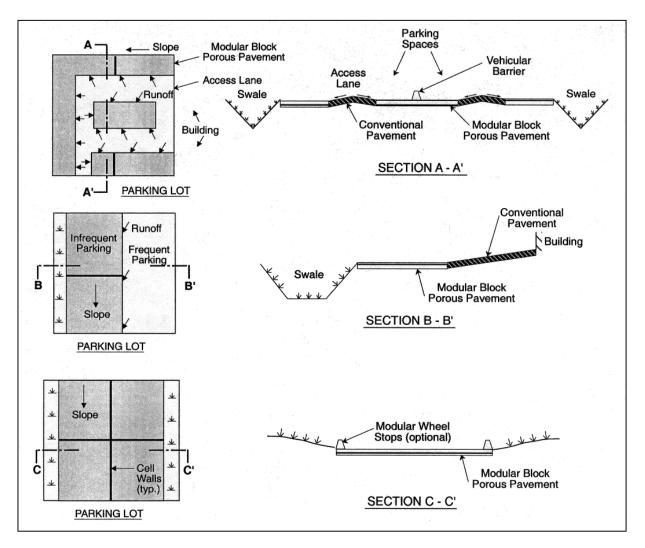


Figure 3.3.8-3 Typical Modular Porous Paver System Applications (Source: UDFCD, 1999)







Figure 3.3.8-4 Examples of Porous Paver Surfaces (Sources: Invisible Structures, Inc.; EP Henry Corp.)